

Level 1 Worksheet 1.1

#### **Objective:**

This activity supports individual learning outcomes as students complete tasks at their own levels, reinforcing symbol recognition and fine motor skills.

#### **Materials:**

- · Color the community pictures 1 worksheets (provided)
- Crayons or markers

#### Instructions:

- 1. Print the color the community pictures 1 pages (1 set per student).
- 2. Provide students with:
  - a. Worksheet
  - b. Crayons or markers
- 3. Direct students to color the worksheet pages.

### **TEACHING IDEAS FOR CENTERS**

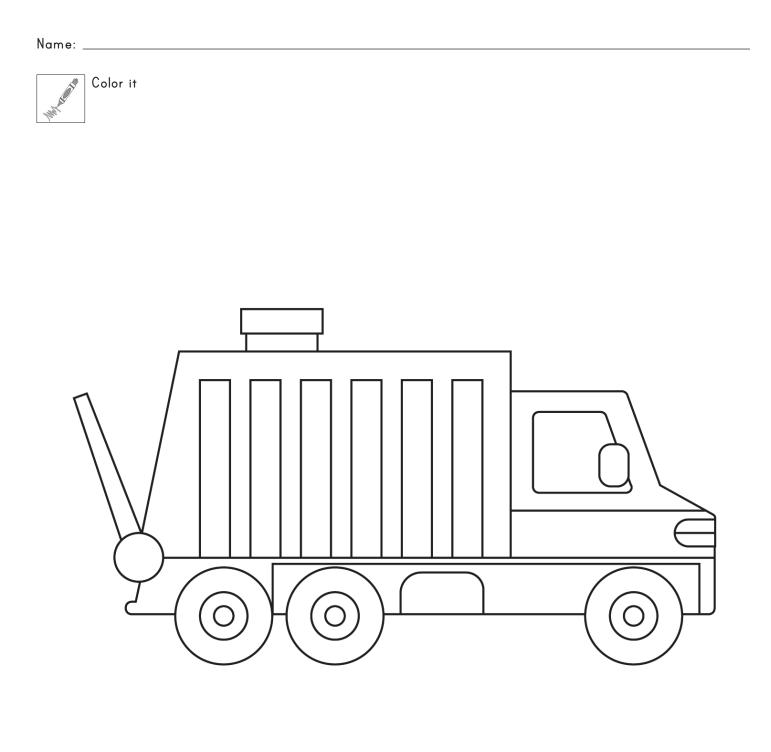
• Encourage students to stay within the lines, coloring for 5-10 seconds at a time.

### **TEACHING IDEAS FOR INDEPENDENT WORK**

- When working through this lesson, use a structured work system to encourage independence. Ideas for structured work systems can be found in Routine Essentials: Independent Work Systems.
- **Please note:** All tasks presented during independent work should be tasks the student can complete without additional prompting.


### SUPPORT THIS LESSON BY TEACHING STAR PROGRAM LESSONS


• Level 1 Pre-academic Concepts, Lesson 4: Coloring and Attention to Task



Name: \_







Name: \_\_\_\_\_



