

# Centers/Independent Work: Writing – Dinosaur Words 1

Level 3 Worksheet 3.1

# **Objective:**

This activity supports individual learning outcomes as students complete tasks at their own levels, reinforcing symbol recognition and fine motor skills.

### **Materials:**

- Dinosaur words 1 worksheets (provided)
- Crayons or markers

### Instructions:

- 1. Print the dinosaur words 1 pages (1 set per student).
- 2. Provide students with:
  - a. Worksheets
  - b. Crayons or markers
- 3. Direct students to trace the dinosaur words.
- 4. Optional: laminate the worksheets for reuse and provide students with a dry erase marker to write directly onto the laminated sheets.

# **TEACHING IDEAS FOR CENTERS**

- Encourage students to draw the letters correctly, starting on the top line and tracing down or around.
- Provide visual cues by placing a dot on each letter to orient the student where to place his or her pencil to begin drawing the letter.

# **TEACHING IDEAS FOR INDEPENDENT WORK**

- When working through this lesson, use a structured work system to encourage independence. Ideas for structured work systems can be found in Routine Essentials: Independent Work Systems.
- **Please note:** All tasks presented during independent work should be tasks the student can complete without additional prompting.

# SUPPORT THIS LESSON BY TEACHING STAR PROGRAM LESSONS

• Level 3 Pre-academic Concepts, Lesson 14: Tracing and Copying Letters

Centers/Independent Work: Writing – Dinosaur Words 1

 •
Name:

Name:		
	Trace the word.	Write the word.
		© Star Autism Support 2017. Themes First! - Dinosaur Land

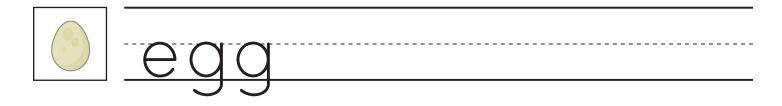
Centers/Independent Work: Writing – Dinosaur Words 1

			© Star Autism Support 2017. Themes First! - Dinosaur Land
Write the word.			
	°		
Trace the word.	0		
Name:			

© Star Autism Support 2017. Themes First! - Dinosaur Land

Name: \_

Copy the word.





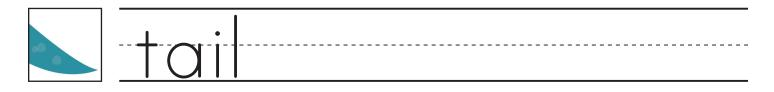






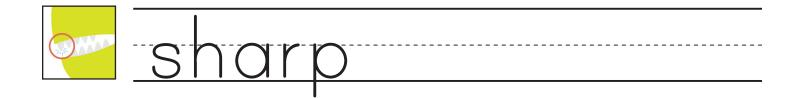
Name: \_

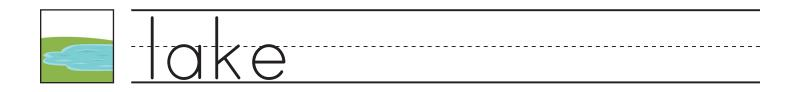
Copy the word.











Name: \_\_\_\_\_

Write the word.





Ι.	 												
I													

-----

\_\_\_\_\_

\_\_\_\_\_







Name: \_\_\_\_\_

Write the word.





•	 	 

-----

-----

\_\_\_\_\_







