Circle Activity: Pass the Football

Objective:

This activity reinforces hand-eye coordination and gross motor skills as students work together to complete a physical task grounded in cooperation and encouragement.

Materials:

- Visual sequence strip (provided)
- Football (1)
- Football image (optional; provided if real football is unavailable)
- · Butcher paper
- Marker
- Music

Duration: 10 minutes

Preparation:

- 1. Print, laminate, and cut out:
 - a. Visual sequence strip
 - b. Football image (optional)
- 2. Place chairs in a large circular configuration.
- 3. Place butcher paper in an accessible location. Write "Touchdown" at the top and list each student's name down the left side of the paper.
- 4. Have music ready.
- 5. Seat students in the ring of chairs, leaving the center chair empty.
- 6. Have the visual sequence strip on hand and refer to it throughout the activity to guide students.

Activity Script:

We recommend using the following verbal cues as you model each step.

1. "Today we're going to play a game called 'Pass the Football.' To have fun, all you have to do is try your best and encourage each other."

[As you walk students through each step of the activity, point to its corresponding step on the visual sequence strip. Indicate the football or the football image.]

2. "To begin the game, I'm going to hold the football. When the music starts, I am going to pass the football to my friend next to me."

[Demonstrate passing the football or the football image to the student next to you.]

3. "We are going to keep passing the football to the friend sitting next to us as quickly as possible." [Facilitate football-passing from student to student in order to model the activity.]

4. "When you hear the music stops, whoever has the football will yell, 'Touchdown!' and come a make a tally mark by their name."

[Pause the music and demonstrate saying, "Touchdown!" and making a tally mark.]

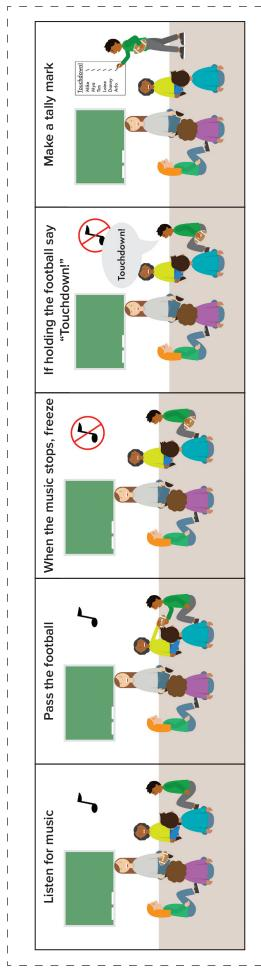
5. "Let's begin!"

[Start the music and prompt students to pass the apple around the circle of chairs.]

6. **"Freeze!"**

[Pause the music and prompt the student holding the football to say, "Touchdown!" and make a tally mark. Repeat until every student has made a touchdown, if possible.]

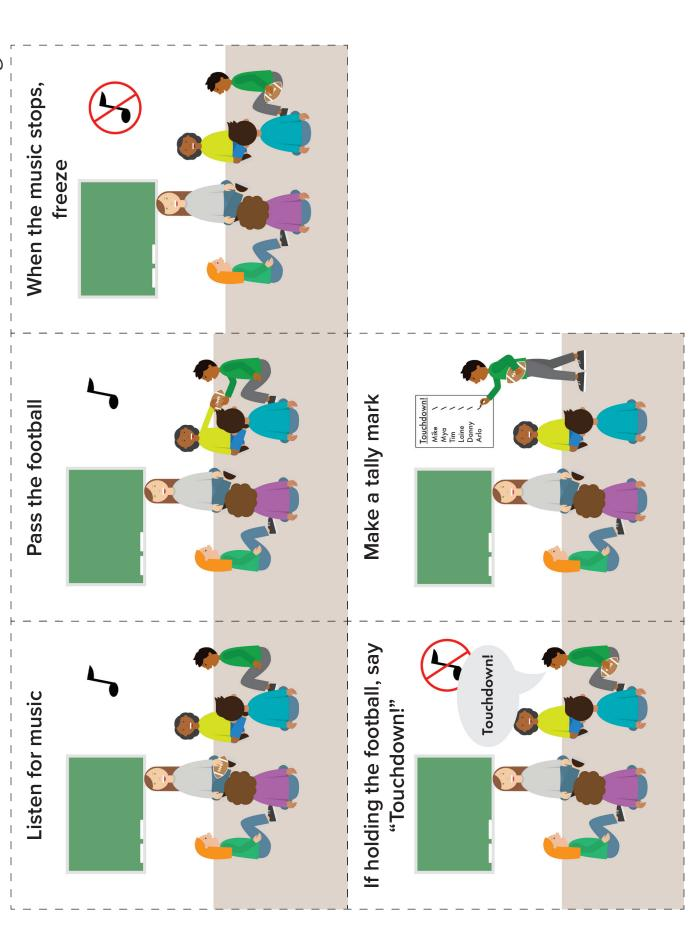




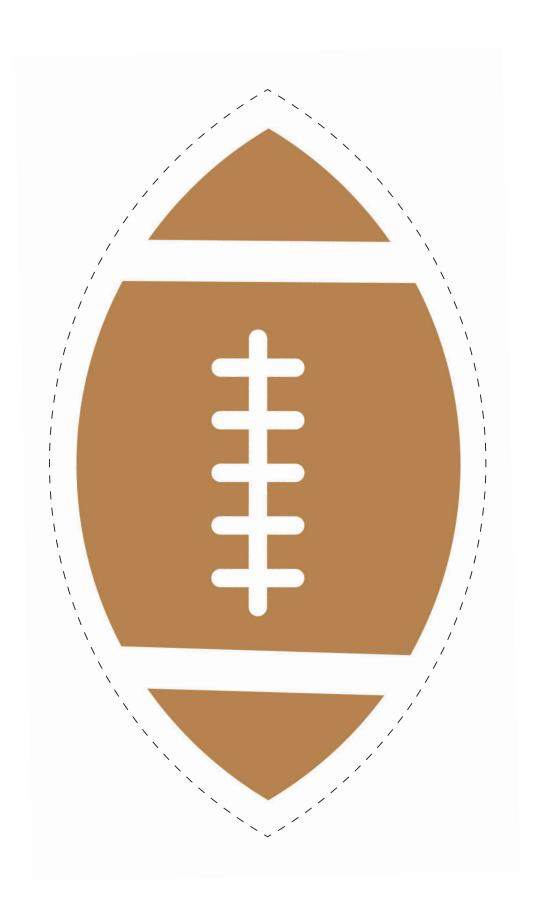
Circle Activity: Pass the Football

© Star Autism Support 2019. Themes First! - Let's Get Active

© Star Autism Support 2019. Themes First! - Let's Get Active







© Star Autism Support 2019. Themes First! - Let's Get Active