

### **Celebrating Together**

#### Group Activity: Social Studies - How Loud?

#### **Objective**:

This activity reinforces socially appropriate behaviors as students complete this classification task.

#### Materials:

- Sequence strip (provided)
- Scenario cards (provided)

- Clothespins (I per student)
- Scissors

• Voice meter (provided)

#### **Preparation**:

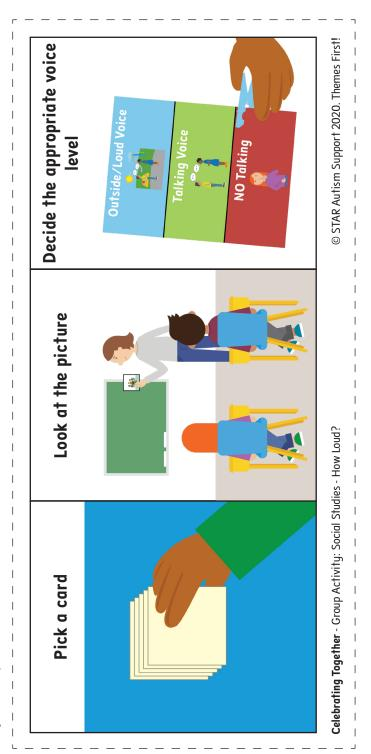
- I. Print, laminate, and cut out:
  - a. Sequence strip
  - b. Scenario cards (I set for the entire class)
  - c. Voice meter (I per student) Note: The voice meter must be printed in color.
- 2. Have the sequence strip on hand, and refer to it throughout the activity to guide students.

#### Instructions:

- I. Hold up the provided voice meter and model the different volume levels. Briefly explain that different events call for different voice levels.
- 2. Place the scenario cards face down on the table.
- 3. Distribute a voice meter and a clothespin to each student.
- 4. Model selecting a scenario card. Read the card and discuss the appropriate voice volume as a class. Model clipping the clothespin on the correct voice level for the corresponding scenario card. Each student then clips their clothespin beside the correct voice level on their voice meter.
- 5. Students take turns selecting a scenario card and identifying the correct voice level for that scenario card. The other students then place their clothespins on the correct voice level on their voice meters.
- 6. Repeat step five with all the scenario cards.

Sequence strip

X





## Outside/loud voice

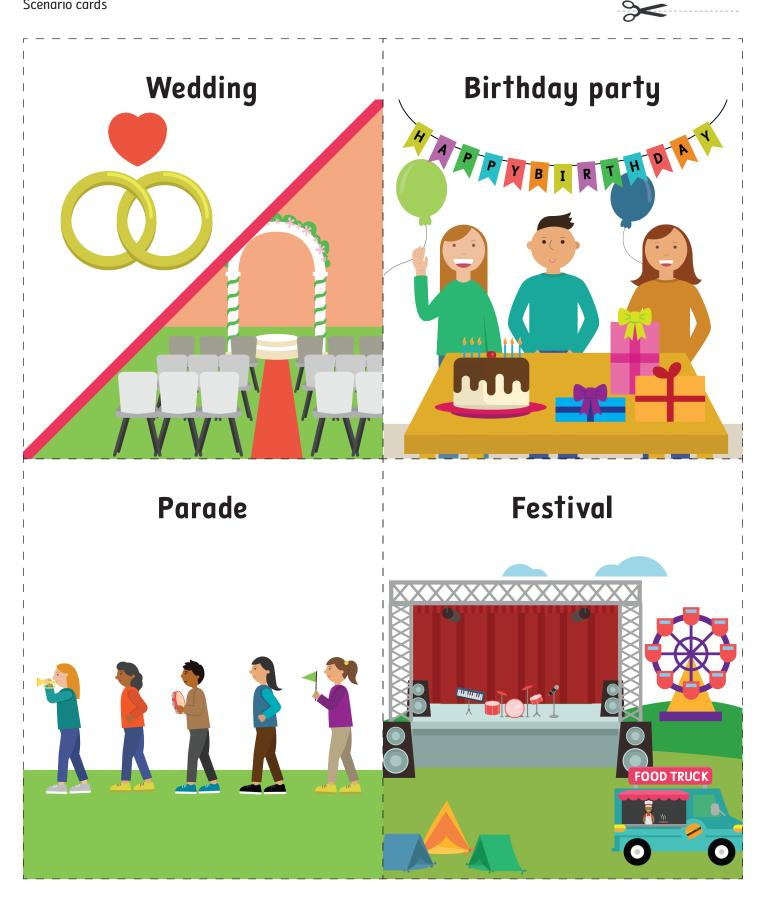


# Talking voice

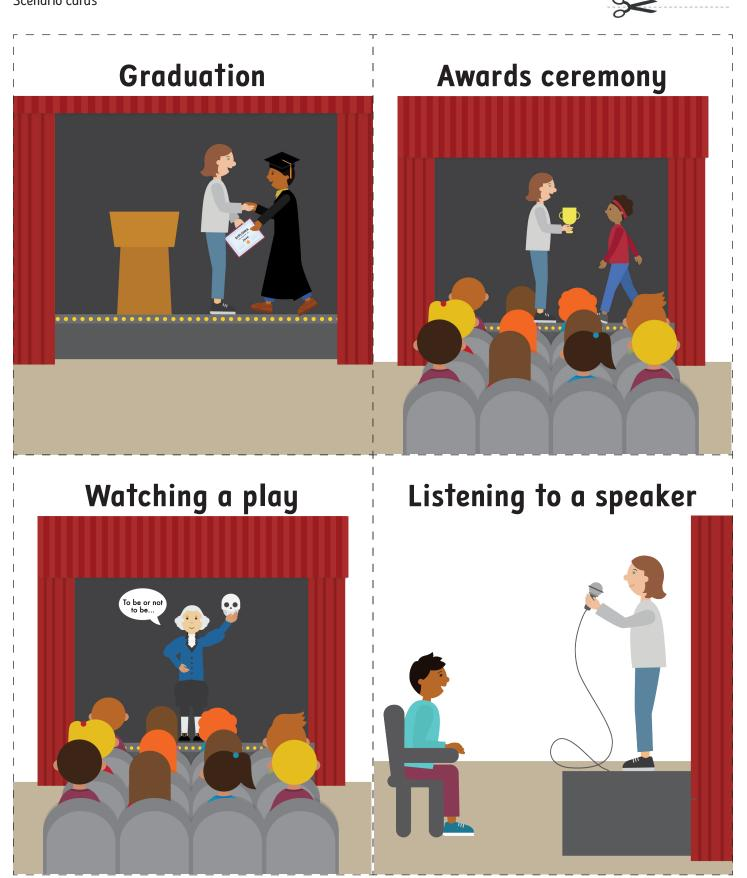


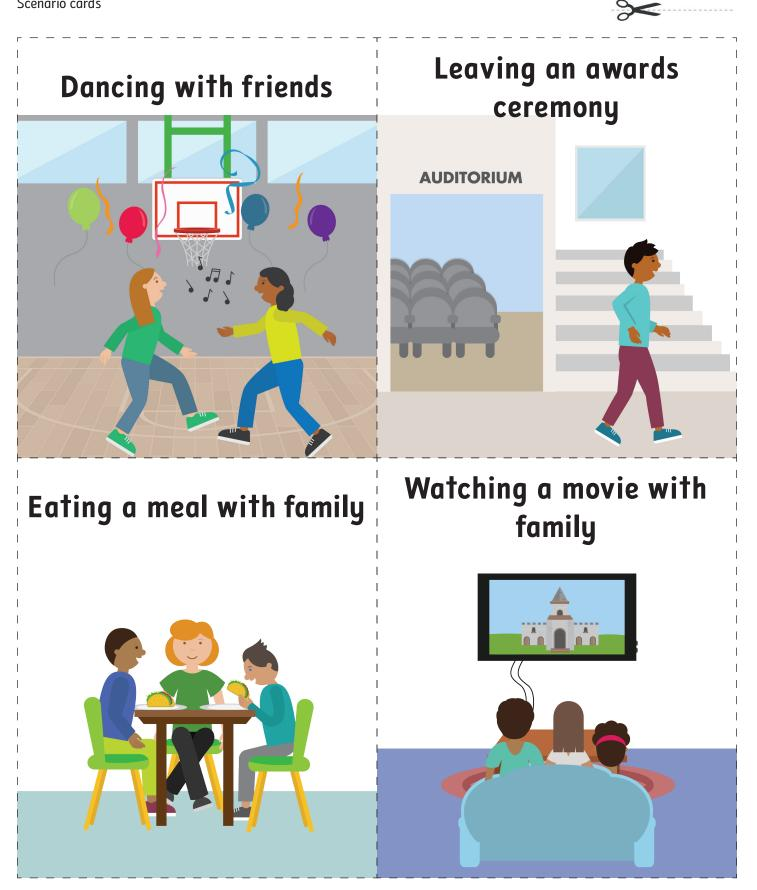






Scenario cards





Scenario cards

 $\geq$ 

