Name: ___

Instructions: I. Read the words in the boxes **2**. Use the words to complete the sentences

route		map	walk	road
	I	can use a map	o to plan my	•

L'I'	A	_ shows an image
	of the roads.	

I	on the sidewalk.
---	------------------

0 0 0 Cars drive on the 0 0	
---------------------------------------------------------------	--

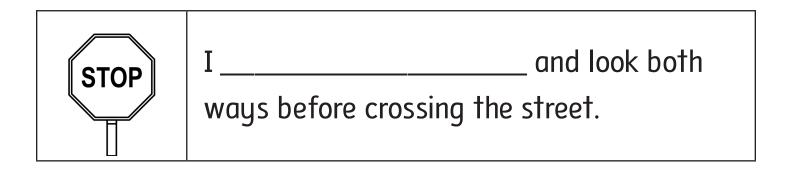
Name:

Instructions: I. Read the words in the boxes **2**. Use the words to complete the sentences

walk	Directions	stop	don't walk
	I wait when I se	e the signo	ol.

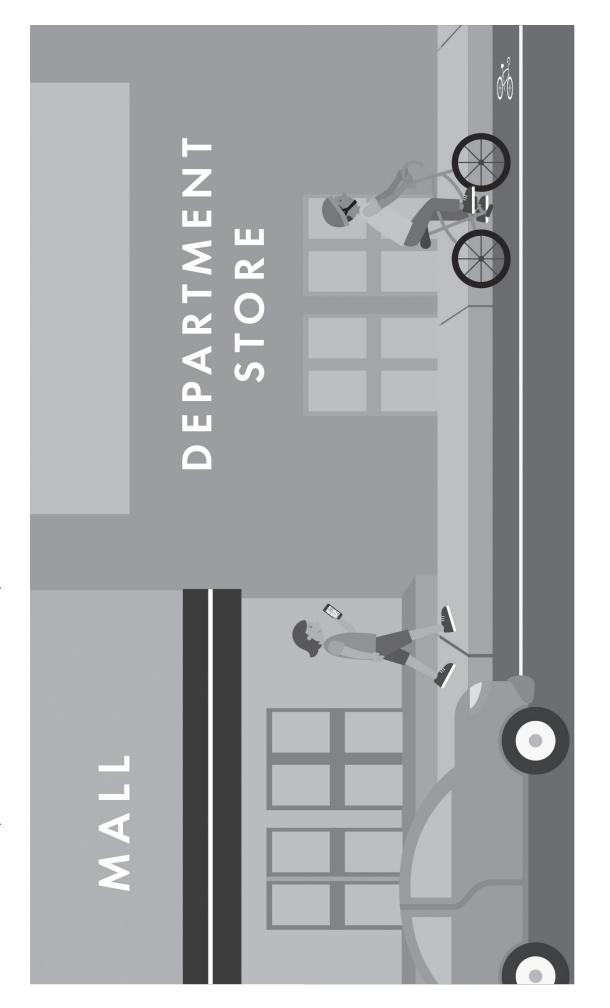
When I see the signal, I walk.

Directions		help me know
 ↓ Hood such ← Turn kit au Nain St. → Domégré au 11° Aux. ← Domégré au 11° Aux. ← Domégré au 11° Aux. ← Domégré au 11° Aux. 	where to walk.	I





Instructions: Look at the picture. Read the sentences about the picture and fill in the blanks.



Mamai	
Name:	

Instructions: Look at the picture. Read the sentences about the picture and fill in the blanks.

I. The		is walking	j on the sidewalk.
2. There is a car on t	he		
3. A bicycle is in the			
Ч. The person is department store.			toward the
Word Bank			
walking	bike lane	road	person

Name:



Instructions: Help Sarah cross the street. Write the order of how to cross the street.

Stop and wait at the crosswalk



Read signal

Look for traffic



Cross the street

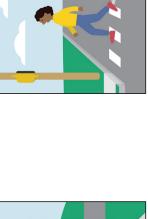


Third Second First

Word Bank

Last

© Star Autism Support 2016. LINKS: Crossing the Street





Independent Work - ELA: Write the Survival Signs

Name: _____

Instructions: Write the name of the sign.














© Star Autism Support 2016. LINKS: Crossing the Street

Instructions:

Cut descriptive sentences on the dashed lines. Match sentences to the appropriate category.

I have feet.	I have street signs.	I have traffic signals.
I can walk.	I can hear.	I can see.
Cars drive on me.	Trucks drive on me.	

 \geq



I am a person

