Intermediate - Worksheet 2.1A-ELA

Name: _____

Instructions:

Draw a line to the matching picture.

-

_ _ _























_

_

-

_ _

Intermediate - Worksheet 2.1B-ELA

Name: _____

Instructions:

Draw a line to the matching picture.









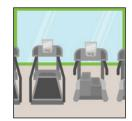
















Intermediate - Worksheet 2.1C-ELA

Name: _____

Instructions:

Draw a line to the matching picture.
















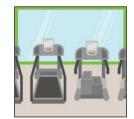
_

_ _

_











Intermediate - Worksheet 2.1D-ELA

Name: _____

Instructions:

Draw a line to the matching picture.

























-

_

_

Intermediate - Worksheet 2.1E-ELA

Name: _____

Instructions:

Draw a line to the matching picture.















_

-

_ _











Name: _____

Instructions:

Draw a line to the matching picture.














Intermediate - Worksheet 2.1F-ELA














Intermediate - Worksheet 2.1G-ELA

Name: _____

Instructions:

Draw a line to the matching picture.

























Name: _____

Instructions:

Draw a line to the matching picture.





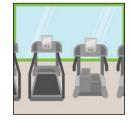





















Name: _____

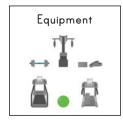
Instructions:


Draw a line to the matching picture.

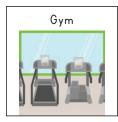






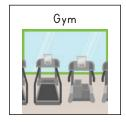


















Intermediate - Worksheet 2.1I-ELA

Intermediate - Worksheet 2.1J-ELA

Name: _____

Instructions:

Draw a line to the matching picture.

Gym

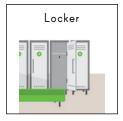
Equipment

Water Bottle

Instructor


Exercise













Intermediate - Worksheet 2.1K-ELA

Name: _____

Instructions:

Draw a line to the matching picture.

Gym

Equipment

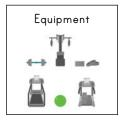
Water Bottle

Instructor

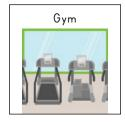
Exercise













Intermediate - Worksheet 2.1L-ELA

Name: _____

Instructions:

Draw a line to the matching picture.

Gym

Equipment

Water Bottle

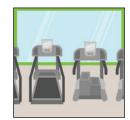
Instructor

Exercise













Intermediate - Worksheet 2.1M-ELA

Name: _____

Instructions:

Draw a line to the matching picture.

Gym

Equipment

Water Bottle

Instructor

Exercise







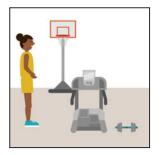


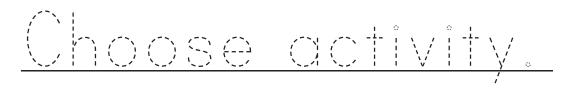


Name: _____

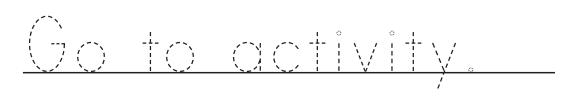
Instructions:

Trace the words and read the step.



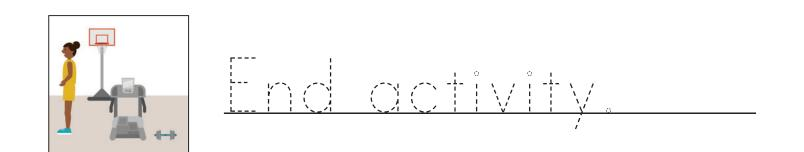








<u>Degin octivity.</u>



Name: _

Instructions:

Cut out the pictures. Look at each picture and decide if the object in the picture is something you need to take to the gym or something already at the gym.



Sorting Images:





Name: _

Instructions:

Read each sentence. Find the matching word in the boxes and circle the word in the sentence.

| locker | equipment | Stretch | weights | mat |
|--------|--------------|--------------|---------------|-----|
| | Keep your st | reet clothes | in a (locker) | |

Put a mat on the floor.



Use the equipment carefully.



Stretch your muscles after you work out.



Be sure your weights are not too heavy.

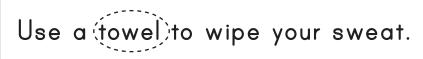
Name: __

Instructions:

Read each sentence. Find the matching word in the boxes and circle the word in the sentence.

| gym | sneakers | towel | instructor | Exercise |
|-----|----------|-------|------------|----------|
| | | | | |







Meet me at the gym after school.



Exercise a couple times a week.



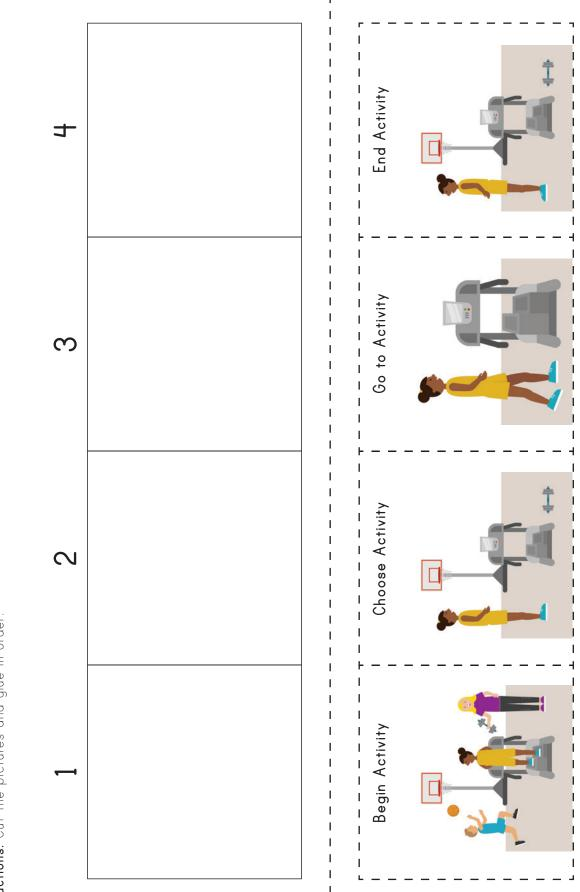
The instructor will show you what to do.




Wear a good pair of sneakers when you work out.



Instructions: Cut the pictures and glue in order.



L



| 2 |
|-------------|
| _ |
| Ę |
| Aatc |
| Σ |
| > |
| L |
| - |
| D |
| ak |
| Ü |
| 2 |
| |
| ¥. |
| 2 |
| ž |
| 2 |
| Ξ |
| e |
| ndependen |
| P |
| ă |
| dep |
| P |
| |
| |
| Work |
| 20 |
| 5 |
| Ħ |
| e |
| dependen |
| L |
| pen |
| e |
| σ |
| 2 |
| |

